Techo-Bloc

Aberdeen

DESCRIPTION: Slab TEXTURE: Slate










17 units



APPLICATIONS

Available in random, linear and diamond shapes, Aberdeen slabs are ideal for a wide variety of applications. Use them for patios, footpaths (linear) or giant steppers, as caps for seating and retaining walls, and, when combined in footpath or multileveled patios, as caps for steps.

The Aberdeen slabs cannot be used for driveways.

NOTES

Palletized upright.

* For an authentic look, each color option is composed of a variety of darker & lighter tones. Natural ingredients such as granite are present within the recipe to allow for a range in tones, veining and textures from one stone to another.

See page 148 for more technical information.

Spe	ecifications per pa	llet	Imperial			Metric	
50	Cubing		70.83	ft²		6.58 m ²	
20"×20"	Weight		1900	lbs		862 kg	
	Number of rows		1				
20"×10" -	Coverage per unit	Α	1.39 ft	²/unit		0.13 m ² /	'unit
20		В	2.78 ft	²/unit		0.26 m ² /	⁄unit
	Linear coverage per rov	V	42.5 lii	n. ft/row		12.95 lin	. m/row
			nsions	in	mm		Units/pallet

В	()	Depth Length	20 10	508 254	
		Height Depth	2 ¹ / ₄ 20	57 508	17 units

Height

Length

21/4

20

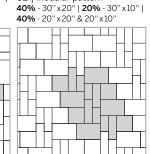
57

508

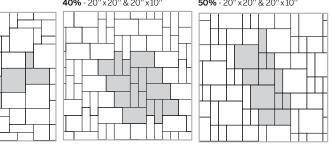
Spe	ecifications per palle	t	Imperial	Metric
10"	Cubing		35.42 ft ²	3.29 m ²
30"×10"	Weight		1000 lbs	454 kg
	Number of rows		1	
	Coverage per unit		2.08 ft²/unit	0.19 m²/unit
	Linear coverage per row	Depth	42.5 lin. ft/row	12.95 lin. m/row
		Length	14.2 lin. ft/row	4.33 lin. m/row



01 | Modular pattern **38%** - 30" x 30" | **25%** - 30" x 20" | **02** | Modular pattern 12% - 30" x 10" | 25% - 20" x 20" & 20"x10"



03 | Modular pattern **38%** - 30" x 30" | **12%** - 30" x 10" | 50% - 20" x 20" & 20" x 10"



TONES*





Aberdeen


DESCRIPTION: Slab TEXTURE: Slate







PALLET OVERVIEW



APPLICATIONS

Available in random, linear and diamond shapes, Aberdeen slabs are ideal for a wide variety of applications. Use them for patios, footpaths (linear) or giant steppers, as caps for seating and retaining walls, and, when combined in footpath or multileveled patios, as caps for steps.

The Aberdeen slabs cannot be used for driveways.

NOTES

Palletized upright.

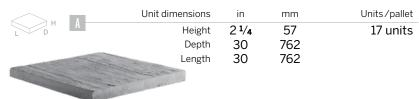
* For an authentic look, each color option is composed of a variety of darker & lighter tones. Natural ingredients such as granite are present within the recipe to allow for a range in tones, veining and textures from one stone

See page 148 for more technical information.

Spe	ecifications per palle	t	Imperial	Metric
20"	Cubing		70.83 ft ²	6.58 m ²
30"×20"	Weight		1880 lbs	853 kg
(.,)	Number of rows		1	
	Coverage per unit		4.17 ft²/unit	0.39 m²/unit
	Linear coverage per row	Depth	42.5 lin. ft/row	12.95 lin. m/row
		Length	28.3 lin. ft/row	8.63 lin. m/row

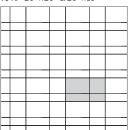


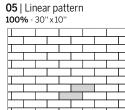
Spe	ecifications per pallet	Imperial	Metric
30"	Cubing	106.25 ft ²	9.87 m ²
30"×30'	Weight	2 820 lbs	1 279 kg
(1)	Number of rows	1	
	Coverage per unit	6.25 ft²/unit	0.58 m²/unit
	Linear coverage per row	42.5 lin. ft/row	12.95 lin. m/row




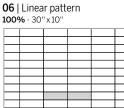
04 | Linear pattern

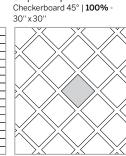
40% - 30"×20" | **20%** - 30"×10" | 40% - 20" x 20" & 20" x 10"











07 | Linear pattern

TONES*

IONE2				
azzurro	baja beige	olive		
\$ - N		1000		
		98 F		
Light				
27737		77		
		200		

9